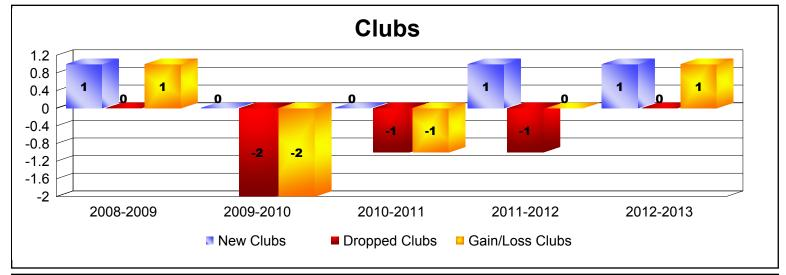
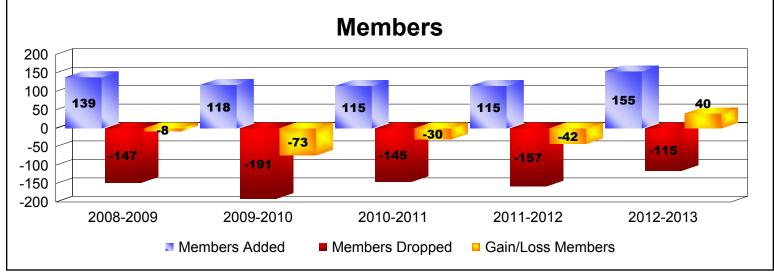
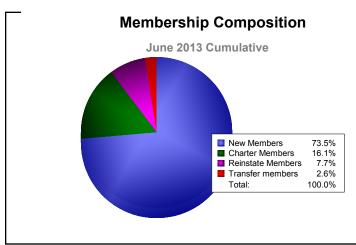
District 44 H

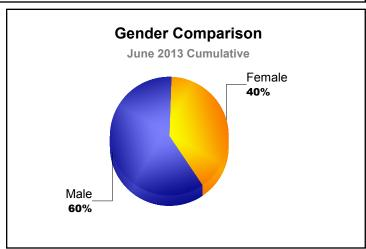
As of June 2013 Cumulative

Year	New Clubs	Dropped Clubs	Gain/ Loss Clubs	New Members	Charter Members	Reinstate Members	Transfer Members	Total Member Added	Total Members Dropped	Gain/ Loss Members
2008-2009	1	0	1	92	34	9	4	139	-147	-8
2009-2010	0	-2	-2	95	0	8	15	118	-191	-73
2010-2011	0	-1	-1	110	0	2	3	115	-145	-30
2011-2012	1	-1	0	66	20	8	21	115	-157	-42
2012-2013	1	0	1	114	25	12	4	155	-115	40
Average	1	-1	0	95	16	8	9	128	-151	-23









MBR0065 Page 1 of 1 9/12/2013 11:21:02AM